Introducing...

the Liberty Facility Inspection App for the Apple® IPad®



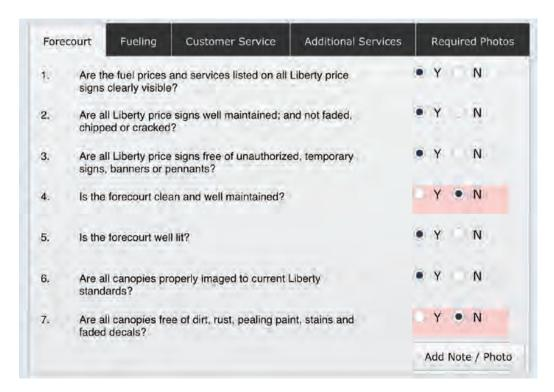
Maintain high standards with consistent evaluations

The Liberty Facility Inspection App gives you an easy way to check your facilities to make sure quality standards are maintained.

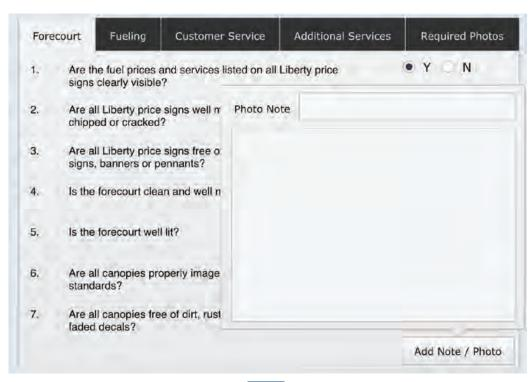
With the App you can:

- Checklist Yes or No for quality control questions in the different areas of your facility.
- ✓ For each question you have the option to add a photo (using the IPad camera) and a description to further explain the situation.
- ✓ After finishing the evaluation, PDF copies including the photographs are emailed to your selected addresses.

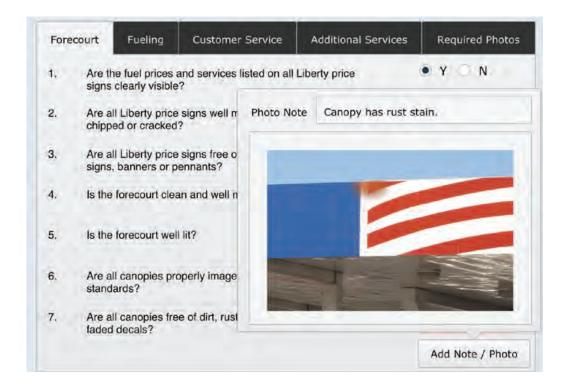
Answer the inspection questions in each section.



To illustrate or explain a particular issue, select the Add Note / Photo button and type a note and/or take a photo with the IPad camera.



Here is a sample note and a sample photo added.



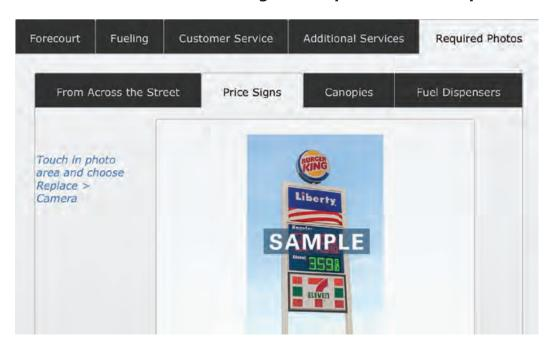
The last page of the generated PDF report includes the notes and photos added from each section. This is very useful for taking action on the issue.

ADDITIONAL PHOTOGRAPHS AND NOTES

Canopy has rust stain.



The last section is for four required photos: From Across the Street, Price Signs, Canopies, and Fuel Dispensers.



Sample photos show recommended views. The Required Photos appear in the PDF report, and are a valuable resource for facility review.

From Across the Street Price Signs SAMPLE SAMPLE

The inspection report is stored on the IPad, and a PDF copy is sent to your selected email addresses.







To receive the Inspection App and related materials, please send a request to John Patrick at jpatrick@libertypetroleum.com

